# brocher at your side

pro

Ϋ́

---- M

season Was

www.K

C voter

660W W12

-


brother

DO MORE THAN YOU EVER THOUGHT POSSIBLE.



-

-23



# A proud history of DTG leadership.

As a pioneer in direct to garment printing, Brother always seeks to bring new features and advanced technology to an industry that demands to be on the cutting edge. That's why screen printers, embroidery shops, fashion designers, online fulfillment companies and many other types of businesses rely on Brother to expand their markets with unique customized products creating new revenue streams.



p **1999** 

Brother began research for direct to garment printing.



2003

The first beta testing was conducted on a Brother designed and manufactured DTG printer.



2005

Brother launched its **GT-541** DTG printer at the ISS show in Atlantic City. This model is a CMYK only printer.



# 2008

Our first DTG printer featuring white ink, the **GT-782**, was introduced at the SGIA Expo. This high-volume printer contained dual platen system for printing two shirts simultaneously.

### TIMELINE





# ♀ 2012

Brother releases its GT-3 series printers that combined a compact design with industrial capabilities. The **GT-361** and **GT-381** models featured CMYK+W inks to help companies of any size print full color garments.



# **2017**

Brother reveals the next generation of DTG printers – the **GTX**. This high volume production unit features advanced print heads and a newly developed Innobella Textile Ink chemistry for a larger color gamut.



# 9 **2020**

Enhancements to the white print head, maintenance station and operator friendly features, **GTXpro** continues Brother's legacy of developing industry leading DTG printers.



# T-LOCK PLATEN KIT



COMPATIBLE WITH



Multi-purpose platen kit for printing on a variety of sizes and shapes of items. Also allows for users to create custom platens based on needs.



T-Lock Platen Kit comes with interchangeable platen inserts to allow Brother DTG users the ability to switch from one platen setup to another quickly and easily.

#### INCLUDED PLATEN INSERTS

- Youth (10" x 12")
- **Baby** (7" x 8")
- Long Sleeve (4" × 14")
- Two Squares (4.25" x 4.25")
- **Zipper** (up to 14" x 16")
- Two Polo Inserts









# **T-LOCK CAP PLATEN**

#### PART# TLOCK-CAPK

COMPATIBLE WITH



**T-Lock Cap Platen Kit** is a great accessory platen for customizing a variety of types of headwear – including prints that cover the crown and bill of caps.

GTXpro

#### CAP INSER



#### CAP PLATEN INSTRUCTIONS

#### STEP #1

Flip the sweatband down and pull back to front of the riser.





#### STEP #3

Flatten crown and secure back with black clips.



Secure the bill with black clips.

STEP #2

### OVERSIZED INSERT

GTXpro

PART# TLOCK-OSI

COMPATIBLE WITH



A MORE THAN TEES

a brother

GTXpro

wether W34

ever W12

The **T-Lock Oversized Insert** is a 16" x 18" insert designed for creating oversized prints good for up to 4XL sizes.

#### PART# TLOCK-WAPI

COMPATIBLE WITH

NEVER MISS

3

541

pro

# WRAP AROUND INSERT

brother

The **T-Lock Wrap Around Insert** is a U-Shape insert designed for creating fashion prints that wrap around the front to the back of the garment for unique style print.

GTXpro

.0

K

W.

**W**<sub>34</sub>

## SHOULDER INSERT

PART# TLOCK-SHLD

COMPATIBLE WITH

wother Was

W12



TXpro

The **T-Lock Shoulder Insert** is a flippable platen insert that allows for prints to fall off the shoulder and onto the sleeve to create a unique fashion print.

TXpro



#### PART# DTGP

COMPATIBLE WITH



### **DTG PRETREAT**

A light garment (CMYK only) pretreat for brighter colors on polyester, blends and cotton garments.

Expand the products you offer by printing CMYK inks with a GT printer to include the following items when using **DTG Pretreat**:

- 100% Polyester Garments
- Blend Garments (i.e. 50/50, 65/35)
- Mouse Pads
- Can Koolers
- Polyester Flags
- Tote Bags
- Bamboo Fabric
- Silk Fabric
- and many more items!

Get brighter colors and better washability with **DTG Pretreat**.



#### DTG PRETREAT INSTRUCTIONS

#### STEP #1

Apply the pretreat based on fabric content



#### STEP #2

Cure the pretreat at 356° F for 20-30 seconds.

#### **STEP #3** Print the pretreated garment using CMYK inks only.



**STEP #4** Cure the printed garment at 356° F for 35 seconds.



# SLEEVE PLATEN

brother



COMPATIBLE WITH

ROTHERDTG.COM



The **Sleeve Platen** enables printing on short and long sleeves up to 4.5" x 16".

Simply thread the sleeve onto the platen and use clips to secure the sleeve in place to the bottom piece of metal.

GTXpro

CE SPID

K

#### PART# **SB0525201**

pro 782 3 X

URE

### **OVERSIZED PLATEN**

Be the source for large prints that can satisfy sizes up to 4XL using this 16" x 18" platen.

brother



0

\* • \*

C

brother orx terms W12

#### PART# SB6992001

COMPATIBLE WITH



Pro

BOXING

brother W12

N

W34

# XL PLATEN

World Boxing Championship

brother

IN

Make a big impression and print on an area up to  $16^{\circ} \times 21^{\circ}$  for oversized designs on XL items.



PART# SA8213601

COMPATIBLE WITH



GTX

# **BABY PLATEN**

This 7" x 8" platen is sized to print a variety of pint sized clothing for the smallest customers. Print body suits and infant shirts using this platen.

GTXPro

C

W<sub>12</sub>



### **GRIPPER KIT**

PART# GRIPA, GRIPY, GRIPO

COMPATIBLE WITH



This add-on platen device mounts to the bottom side of a Brother DTG platen and is used to hold items in place during the printing process.

#### AVAILABLE FOR

- Adult Platen
- Youth Platen
- Oversized Platen





# SHOE PLATEN

brother

PART**# SPCK** 

Diversify your product offering by providing customized footwear to your customers. The **Shoe Platen** comes with a Mounting Kit, three sizes of shoe inserts and an alignment grid.



Pro

ortenan W12

#### SHOE PLATEN INSTRUCTIONS

#### STEP #1

Select insert and cover with double-sided tape.







#### STEP #2

Mask off areas of shoe not to be printed and align the shoes on the insert and press down.

#### STEP #3

Align artwork with included grid or Acculine. (Acculine is an additional purchase.)





BREAST

# CAN KOOLER JIG

From parties and tailgates to just not wanting to hold a cold drink, create customized can koolers for any occasion. This jig will hold up to six collapsible can koolers and fits directly on top of the Brother Adult platen.

FREE

782)

3

X pro

GTX

Pro

(\*) (\*)

**PART# CKJIG** 

541



www.BrotherDTG.com 1-866-750-2543 www.BrotherDTG.com/Help



Images are for illustrative purposes only. Specifications subject to change.